Transport Topics COMPANIE 0:57 HOW E-COMMERCE IS CHANGING THE FACE OF LOGISTICS PLUS: INSIDE AMAZON **SECTOR** LISTS 2016





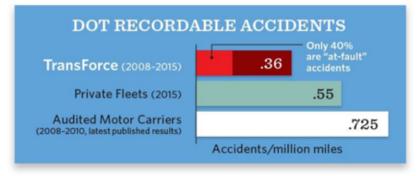


Driver Staffing Solutions

Established in 1991, TransForce is the nation's leading specialty staffing firm devoted exclusively to commercial truck drivers. We believe that safety is a shared commitment among our customers, our drivers and ourselves. Our drivers' safety is demonstrated by

our low DOT accident rate.

Locally Responsive, Nationally Resourceful - TransForce provides the broadest national coverage to clients with driver needs in multiple markets. We deliver services locally through the industry's largest national footprint of offices.



TransForce at a Glance

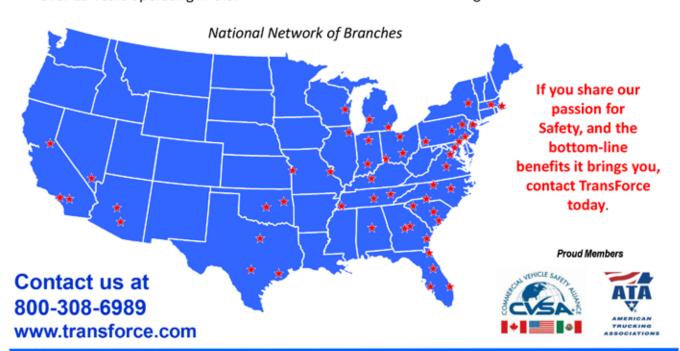
- Largest U.S. Driver Staffing Service
- National footprint of over 50 Offices
- 3,000 Active W-2 Drivers in workforce
- Industry leading recruiting processes
- Exclusively focused on Transportation
- Privately held solid financial partners
- Over 25 Years operating in U.S.

Service Delivery Models

- Short term "Flex Driver" needs
- Long Term Assignments
- Dedicated Driver Services

Driver Workforce Overview

- 90% Workforce are CDL Class A
- > 100% have min 1 year of experience
- Customized hiring standards available





Online Shopping Drives Growth in Demand For Faster, Cheaper Local Delivery Services

By Daniel P. Bearth Senior Features Writer

s online sales continue to soar, so have the expectations of consumers for goods to be delivered quickly and cheaply.

Fueling an increase in on-demand delivery services is Amazon.com, the Seattle-based online bookseller that has over the past two decades morphed into a \$100 billion-a-year global storehouse and potentially a provider of logistics services in its own right.

Since 2014, investors have poured more than \$1 billion into companies, such as California-based Postmates and Deliv, that use freelance drivers to provide sameday pickup and delivery of merchandise and packages. At the same time, Google and other high-tech firms are developing driverless trucks and robotic delivery vehicles in an effort to lower costs.

Amazon CEO Jeff Bezos has made it clear that he is willing to try innovative ways to speed up deliveries, including the use of drones. The company has established more than 100 regional fulfillment centers and is setting

up local hubs to provide one-hour delivery in cities across the United States.

In the 2016 edition of TRANSPORT TOPICS' Top 50 Logistics Companies, we explore what the growth of online commerce means to some of the largest logistics service providers in North America, including top-ranked UPS Inc., which has invested in several delivery startups, and FedEx Corp., which last year acquired Genco, a distribution firm that handles order fulfillment and manages returned goods for Internet retailers.

While the companies have made investments to enhance their package delivery networks to handle additional online commerce, they don't yet see enough demand from consumers to expand same-day or ondemand delivery service.

On the other hand, the beginnings of a new and radically different transportation network appear to be taking shape.

"People are willing to pay for convenience," Holger Luedorf, senior vice president of Postmates, told Transport Topics. "In two or three years, we expect delivery in one hour to be a very common experience."

ABOUT THE TOP 50 LIST

The 2016 Top 50 Logistics Companies list is a joint project of TRANSPORT TOPICS and Armstrong & Associates Inc.

Logistics is defined as the procurement of transportation for shippers and includes services such as freight brokerage, air and ocean freight forwarding, warehousing and distribution and dedicated contract carriage.

Companies are ranked on the basis of actual or estimated net revenue and include a description of services, names of top executives, key customers and industry expertise.

Senior Features Writer Daniel P. Bearth coordinated the project and was assisted by Brandon Green.

Armstrong & Associates, a leading third-party logistics market research firm, provided revenue estimates and additional data used to rank companies in each of five logistics sectors.

Firms wishing to participate in the 2017 Top 50 list can contact TRANSPORT TOPICS at tteditor@ttnews.com.



Rank 2016	Rank 2015	Company	Net Revenue (in millions)	% Change	Gross Revenue (in millions)	% Change	Employees	Industry Expertise/Key Customers	Description of Services
1	1	UPS Supply Chain Solutions Atlanta (UPS Inc.)	\$3,108° \$3,030	2.6	\$5,900 \$5,758°	2.5	12,700 NA	Aerospace and defense, consumer packaged goods, computers and electronics, industrial and manufacturing, government, health care, retail	Air and ocean freight forwarding, custom brokerage, dedicated contract carriage, freight brokerage, inventory management and packaging, order
ups		David Abney, CEO www.ups.com						Customers include: NA	fulfillment, returned goods management, supply chain consulting, transportation management, warehousing and distribution
2 XPOLogistics	XPO Logistics Inc. Greenwich, Conn. (NYSE: XPO) Bradley Jacobs, Chairman and CEO www.xpo.com	\$2,841° \$1,160	149.9	\$5,536° \$3,140	76.3	NA NA	Aerospace and defense, automotive, building products, chemicals, consumer packaged goods, computers and electronics, durable goods, industrial and manufacturing, fashion and apparel, food and beverage, forest and paper products, government, health care, office equipment, oil and gas, publishing, retail, rubber and plastic products, telecommunications	Air and ocean freight forwarding, custom brokerage, dedicated contract carriage, freight brokerage, intermodal and drayage, inventory management and packaging, order fulfillment, returned goods management, supply chain consulting, transportation management, warehousing and distribution	
								Customers include: Boeing, ASOS, Carrefour, Comcast, Danone, Home Depot, Marks & Spencer, Masco Cabinetry, Perdue, Sears, Siemens Healthcare, United Technologies Corp., Verizon	
3	J.B. HUNT	J.B. Hunt Transport Services Lowell, Ark. (Nasdaq: JBHT) John Roberts, CEO www.jbhunt.com	\$2,660° \$2,605°	2.1	\$5,816 \$5,799	0.3	NA NA	Aerospace and defense, automotive, building products, chemicals, consumer packaged goods, computers and electronics, durable goods, industrial and manufacturing, fashion and apparel, food and beverage, forest and paper products, government, health care, office equipment, oil and gas, publishing, retail, rubber and plastic products, telecommunications	Dedicated contract carriage, freight brokerage, intermodal and drayage, supply chain consulting, transportation management
								Customers include: BJ's Wholesale Club, ConAgra, Cornerstone Brands, Costco, D&W Fine Pack, General Mills, Goodyear, Mission Foods, Target, Tesla Motors	
C.H. ROB	4 INSON	C.H. Robinson Worldwide Eden Prairie, Minn. (Nasdaq: CHRW) John Wiehoff, Chairman and CEO www.chrobinson.com/en/us/	\$2,268 \$2,131	6.4	\$13,476 \$14,093	-4.4	13,159 11,521	Aerospace and defense, automotive, building products, chemicals, consumer packaged goods, computers and electronics, durable goods, industrial and manufacturing, fashion and apparel, food and beverage, forest and paper products, government, health care, office equipment, oil and gas, publishing, retail, rubber and plastic products, telecommunications Customers include: NA	Air and ocean freight forwarding, custom brokerage, dedicated contract carriage, freight brokerage, intermodal and drayage, inventory management and packaging, returned goods management, supply chain consulting, transportation management, warehousing and distribution







Rank 2016	Rank 2015	Company	Net Revenue (in millions)	% Change	Gross Revenue (in millions)	% Change	Employees	Industry Expertise/Key Customers	Description of Services
5 Expec	5 litors	Expeditors International of Washington Seattle (Nasdaq: EXPD) Jeffrey Musser, CEO www.expeditors.com	\$2,188 \$1,981	10.4	\$6,617 \$6,565	0.8	15,397 14,659	Aerospace and defense, automotive, computers and electronics, fashion and apparel, food and beverage, health care, oil and gas, retail Customers include: NA	Air and ocean freight forwarding, cross-border services, custom brokerage, order fulfillment, returned goods management, transportation management, warehousing and distribution
6 Ry	3 r der	Ryder Supply Chain Solutions Miami (Ryder System Inc.) Robert Sanchez, Chairman and CEO www.ryder.com	\$1,925° \$2,157	-10.8	\$2,443° \$2,461	-0.7	NA NA	Aerospace and defense, automotive, building products, consumer packaged goods, computers and electronics, durable goods, industrial and manufacturing, food and beverage, forest and paper products, health care, office equipment, oil and gas, publishing, retail, telecommunications	Dedicated contract carriage, freight brokerage, inventory management and packaging, order fulfillment, returned goods management, supply chain consulting, transportation management, warehousing and distribution
7 6	6	DHL Supply Chain Westerville, Ohio	\$1,815 \$1,815°	0	\$3,300 \$3,300°	0	NA 47,000	Customers include: NA Automotive, chemicals, consumer packaged goods, computers and electronics, durable goods, industrial and manufacturing, food and beverage, health care, retail	Order fulfillment, supply chain consulting, transportation management,
- 2/4	/_	(Deutsche Post DHL, Bonn, Germany) Scott Sureddin, CEO, North America www.exel.com	, ,,,		, , , , , ,		,		warehousing and distribution
SUPEY CHAIN	HAN							Customers include: 7-Eleven, Bayer, Bristol Myers Squibb, Chrysler, Coty, Energizer, Ford Motor, General Electric, Hershey, International Paper, PepsiCo, Home Depot, Novartis, Volkswagen, Zimmer	
8	10	FedEx Corp. Memphis, Tenn.	\$1,625° \$1.465°	10.9	\$3,178 \$2,896°	9.7	NA 10.885	Automotive, computers and electronics, health care, retail	Air and ocean freight forwarding, custom brokerage, order fulfillment, returned
Fed	Ex	(NYSE: FDX) Craig Simon, CEO FedEx SupplyChain James Muhs Sr., CEO, FedEx Trade Networks www.fedex.com	ψ1,403		Ψ2,090		10,003	Customers include: NA	goods management, transportation management, warehousing and distribution
0	7	Ceva Logistics	\$1,570°	-8.5	\$2,452	-6.3	NA	Automotive, consumer packaged goods,	Air and ocean freight forwarding, custom
9		Houston (Ceva Group, Hoofddorp, Netherlands)	\$1,715°		\$2,618°		NA	computers and electronics, industrial and manufacturing, health care, retail	brokerage, freight brokerage, order fulfillment, returned goods management,
		Xavier Urbain, CEO www.cevalogistics.com						Customers include: NA	supply chain consulting, transportation management, warehousing and distribution
10	8	Americold Logistics	\$1,555e	-8.3	NA	NA	NA	NA	Supply chain consulting, transportation
10		Atlanta Fred Boehler. President and COO	\$1,696		NA		11,000	Customers include: NA	management, warehousing and distribution
ameri	COLO	www.americold.com							

e = estimate NA = Not Applicable or Not Available 2015 numbers printed in purple





Rank 2016	Rank 2015	Company	Net Revenue (in millions)	% Change	Gross Revenue (in millions)	% Change	Employees	Industry Expertise/Key Customers	Description of Services
11	9	UTi Worldwide Long Beach, Calif. (DSV Air & Sea Inc., Copenhagen, Denmark) Edward Feitzinger, CEO	\$1,330° \$1,548	-14.1	\$3,696° \$4,369	-15.4	NA 21,018	Aerospace and defense, automotive, chemicals, consumer packaged goods, computers and electronics, industrial and manufacturing, fashion and apparel, health care	Air and ocean freight forwarding, custom brokerage, order fulfillment, returned goods management, supply chain consulting, transportation management, warehousing and distribution
		www.go2uti.com						Customers include: NA	
12 SCHNE	11	Schneider Green Bay, Wis. Chris Lofgren, CEO www.schneider.com	\$1,275° \$1,242°	2.7	\$3,480° \$3,393°	2.6	NA NA	Automotive, building products, chemicals, consumer packaged goods, computers and electronics, durable goods, industrial and manufacturing, fashion and apparel, food and beverage, forest and paper products, health care, office equipment, oil and gas, publishing, retail, rubber and plastic products	Dedicated contract carriage, freight brokerage, intermodal and drayage, inventory management and packaging, order fulfillment, returned goods management, supply chain consulting, transportation management, warehousing and distribution
					Φ			Customers include: NA	
13 KUEHNE+	13	Kuehne + Nagel Inc. Jersey City, N.J. (Kuehne + Nagel International AG) John Hextall, CEO, North America www.kn-portal.com	\$1,197 \$1,105°	8.3	\$5,230 \$5,157°	1.4	NA NA	Aerospace and defense, automotive, consumer packaged goods, computers and electronics, industrial and manufacturing, food and beverage, forest and paper products, health care, oil and gas, retail	Air and ocean freight forwarding, custom brokerage, supply chain consulting, transportation management, warehousing and distribution
		<u> </u>						Customers include: NA	
14	15	Penske Logistics Reading, Pa. (Penske Truck Leasing) Marc Althen, President	\$1,150° \$915	25.7	\$1,430° \$1,137	25.8	13,750 10,882	Automotive, building products, chemicals, consumer packaged goods, computers and electronics, durable goods, industrial and manufacturing, food and beverage, health care, retail	Dedicated contract carriage, freight brokerage, supply chain consulting, transportation management, warehousing and distribution
	_	www.penskelogistics.com						Customers include: BMW, Ford, Kroger, Whirlpool, Nissan, PPG	
15	16	NFI Cherry Hill, N.J. Sidney Brown, CEO www.nfiindustries.com	\$1,130 \$914°	23.6	\$1,200 \$1,091°	10	8,101 NA	Aerospace and defense, automotive, consumer packaged goods, computers and electronics, durable goods, industrial and manufacturing, fashion and apparel, food and beverage, forest and paper products, government, office equipment, retail	Air and ocean freight forwarding, custom brokerage, dedicated contract carriage, freight brokerage, intermodal and drayage, inventory management and packaging, order fulfillment, supply chain consulting, transportation management, warehousing and distribution
								Customers include: NA	
16 <i>Swj</i>	14	Swift Transportation Phoenix (NYSE: SWFT) John Schreiber, Vice President of Logistics www.swifttrans.com	\$1,065° \$1,045°	1.9	\$1,418° \$1,394°	1.7	120 NA	Automotive, building products, consumer packaged goods, durable goods, industrial and manufacturing, fashion and apparel, food and beverage, forest and paper products, health care, office equipment, retail, rubber and plastic products, telecommunications Customers include: Chrysler, The Home	Custom brokerage, freight brokerage, transportation management, warehousing and distribution
								Depot, Wal-Mart Stores	







Rank 2016	Rank 2015	Company	Net Revenue (in millions)	% Change	Gross Revenue (in millions)	% Change	Employees	Industry Expertise/Key Customers	Description of Services
1 7	20 ENKER	DB Schenker USA Freeport, N.Y. (Deutsche Bahn AG, Essen, Germany)	\$898 \$774°	16	\$2,687 \$2,615°	2.8	NA 6,000	Aerospace and defense, automotive, chemicals, computers and electronics, industrial and manufacturing, food and beverage, health care, retail	Air and ocean freight forwarding, custom brokerage, order fulfillment, transportation management, warehousing and distribution
		Malcolm Heath, CEO www.dbschenkerusa.com						Customers include: Cisco, Procter & Gamble, Volkswagen Group	
18 ♥NEC	19 DVIA	Neovia Logistics Irvine, Texas (Rhone Capital)	\$860 \$800°	7.5	NA NA	NA	NA NA	Aerospace and defense, automotive, chemicals, computers and electronics, durable goods, industrial and manufacturing, oil and gas, retail	Order fulfillment, returned goods management, supply chain consulting, transportation management, warehousing and distribution
		Daniel Spellman, President www.neovialogistics.com						Customers include: NA	
19 WER	17	•	-2.1	\$1,052 \$1,182	•		Automotive, building products, consumer packaged goods, computers and electronics, durable goods, industrial and manufacturing, fashion and apparel, food and beverage, forest and paper products, office equipment, oil and gas, publishing, retail, rubber and plastic products, telecommunications	Air and ocean freight forwarding, custom brokerage, dedicated contract carriage, freight brokerage, intermodal and drayage, inventory management and packaging, order fulfillment, returned goods management, supply chain consulting, transportation management, warehousing and distribution	
							Customers include: Dollar General, The Home Depot, Procter & Gamble, Target, Wal-Mart Stores		
20 RU/	18 4 N	Ruan Des Moines, Iowa John Ruan III, Chairman www.ruan.com	\$816 \$805	1.4	\$869 \$848	2.5	5,558 5,595	Automotive, building products, chemicals, consumer packaged goods, durable goods, industrial and manufacturing, food and beverage, forest and paper products, health care, office equipment, retail, rubber and plastic products	Dedicated contract carriage, freight brokerage, intermodal and drayage, inventory management and packaging, order fulfillment, returned goods management, supply chain consulting, transportation management,
							Target, Kroger, Whole Foods, O Dairies Inc., HNI Corp., Bobcat Steel, Marmon Keystone, Airga Flowers Food, Praxair, Linde, O	Customers include: Johnson Controls, Target, Kroger, Whole Foods, California Dairies Inc., HNI Corp., Bobcat, O'Neal Steel, Marmon Keystone, Airgas, Flowers Food, Praxair, Linde, C&S Wholesale Grocers, Ecolab, Safelite AutoGlass	warehousing and distribution
21		Lineage Logistics Irvine, Calif.	\$800 NA	NA	NA NA	NA	NA NA	Industrial and manufacturing, food and beverage	Custom brokerage, dedicated contract carriage, inventory management and
Lin	eage	Greg Lehmkuhl, CEO lineagelogistics.com	1471		14/1		14/1	Customers include: NA packagii	packaging, supply chain consulting, warehousing and distribution
22	24	OHL Brentwood, Tenn. (Geodis, Paris) Randy Curran, CEO	\$732° \$650°	12.6	\$1,470 \$1,305	12.6	8,000 8,302	Automotive, chemicals, consumer packaged goods, durable goods, industrial and manufacturing, fashion and apparel, food and beverage, health care, publishing, retail	Air and ocean freight forwarding, custom brokerage, intermodal and drayage, order fulfillment, returned goods management, transportation management, warehousing and distribution
		www.ohl.com						Customers include: Apple, Nutrisystem, Red Bull, Starbucks, H&M	

e = estimate NA = Not Applicable or Not Available 2015 numbers printed in purple





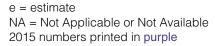
Rank 2016	Rank 2015	Company	Net Revenue (in millions)	% Change	Gross Revenue (in millions)	% Change	Employees	Industry Expertise/Key Customers	Description of Services
23 CAN	22 RDINAL	Cardinal Logistics Holdings Concord, N.C. (Centerbridge Partners) Tom White, Executive Chairman www.cardlog.com	\$681 \$681°	0	NA NA	NA	NA NA	Automotive, food and beverage, retail Customers include: NA	Dedicated contract carriage, supply chain consulting, transportation management, warehousing and distribution
24 APL/ Logist	23 ICS	APL Logistics Scottsdale, Ariz. (Kintetsu World Express, Tokyo) Beat Simon, President www.apllogistics.com	\$660° \$660°	0	\$1,030 \$1,030	0	6,000 6,000	Automotive, consumer packaged goods, industrial and manufacturing, retail Customers include: General Motors, Nissan, Target, Nike, Colgate, Netgear, Emerson, DuPont	Air and ocean freight forwarding, custom brokerage, dedicated contract carriage, freight brokerage, intermodal and drayage, inventory management and packaging, order fulfillment, returned goods management, supply chain consulting, transportation management, warehousing and distribution
25 KENC	27 ogistics	Kenco Group Chattanooga, Tenn. Jane Kennedy Greene, Chairman and CEO www.kencogroup.com	\$535 \$506	5.7	\$582 \$518	12.4	3,800 3,800	Automotive, building products, consumer packaged goods, computers and electronics, durable goods, industrial and manufacturing, fashion and apparel, food and beverage, forest and paper products, health care, office equipment, publishing, retail, rubber and plastic products Customers include: Mead-Johnson Nutrition, Whirlpool, DuPont, Stryker, Honeywell, Komatsu	Air and ocean freight forwarding, custom brokerage, dedicated contract carriage, freight brokerage, intermodal and drayage, inventory management and packaging, order fulfillment, returned goods management, supply chain consulting, transportation management, warehousing and distribution
26	26	Panalpina Inc. Morristown, N.J. (Panalpina Group, Basel, Switzerland) Peter Ulber, CEO	\$459 \$538	-14.7	\$2,784 \$2,463	13	NA NA	Automotive, chemicals, consumer packaged goods, computers and electronics, industrial and manufacturing, fashion and apparel, health care, retail, telecommunications	Air and ocean freight forwarding, order fulfillment, returned goods management, supply chain consulting, transportation management, warehousing and distribution
27 TQL	33	Total Quality Logistics Cincinnati Ken Oaks, CEO www.tql.com	\$446 \$352	26.7	\$2,240 \$2,142	4.6	3,791 3,131	Customers include: NA Aerospace and defense, automotive, building products, chemicals, consumer packaged goods, computers and electronics, durable goods, industrial and manufacturing, fashion and apparel, food and beverage, forest and paper products, government, health care, office equipment, oil and gas, publishing, retail, rubber and plastic products, telecommunications Customers include: NA	Freight brokerage, intermodal and drayage
28	30	Universal Truckload Services Inc. Warren, Mich. Jeff Rogers, CEO www.goutsi.com	\$444 \$449	-1.1	NA NA	NA	NA NA	Aerospace and defense, automotive, consumer packaged goods, industrial and manufacturing, government, oil and gas, retail Customers include: Cummins, General Motors, Nissan, General Electric, Wal-Mart Stores, Volvo, Case New Holland, Polaris Industries, Boeing	Air and ocean freight forwarding, custom brokerage, dedicated contract carriage, freight brokerage, intermodal and drayage, inventory management and packaging, order fulfillment, returned goods management, supply chain consulting, transportation management, warehousing and distribution

e = estimate NA = Not Applicable or Not Available 2015 numbers printed in purple





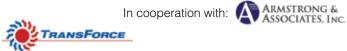
Rank 2016	Rank 2015	Company	Net Revenue (in millions)	% Change	Gross Revenue (in millions)	% Change	Employees	Industry Expertise/Key Customers	Description of Services
29	31	Hub Group Downers Grove, III. (Nasdaq: HUBG)	\$413 \$370	11.6	\$3,526 \$3,571	-1.3	2,633 2,568	Chemicals, consumer packaged goods, durable goods, forest and paper products, retail	Freight brokerage, intermodal and drayage, supply chain consulting, transportation management
H	Hub	David Yeager, Chairman and CEO www.hubgroup.com						Customers include: NA	
30	34	DSC Logistics Des Plaines, III. Ann Drake, CEO	\$405 \$340°	19.1	NA NA	NA	NA NA	Consumer packaged goods, computers and electronics, industrial and manufacturing, food and beverage, health care, publishing	Order fulfillment, supply chain consulting, transportation management, warehousing and distribution
LOGISTIC	S A N D	www.dsclogistics.com						Customers include: Cardinal Health, Dow Brands, Kellogg Co., Kimberly- Clark, Lorillard, MeadWestvaco, Nabisco, Playtex, Sega, Starbucks, Sysco, Toys "R" Us, Whirlpool, Yamaha	
31 <i>Saddle</i>	32 le <i>Creek</i>	Saddle Creek Logistics Services Lakeland, Fla. Clifford Otto, CEO	\$390 \$358	8.9	NA NA	NA	2,587 2,453	Consumer packaged goods, computers and electronics, fashion and apparel, food and beverage, forest and paper products, health care, retail	Dedicated contract carriage, freight brokerage, intermodal and drayage, inventory management and packaging, order fulfillment, returned goods management, supply chain consulting, transportation management, warehousing and distribution
Local	TICS SERVICES	www.sclogistics.com						Customers include: Sam's Club, Altria, Pepsi Cola North America, Gallo, Brother International, Lowe's, Papa John's, Procter & Gamble	
32	28	U.S. Xpress Enterprises Chattanooga, Tenn. Max Fuller, Chairman and CEO	\$351 \$475°	-26.1	\$508 \$618°	-17.8	NA NA	Automotive, consumer packaged goods, industrial and manufacturing, food and beverage, retail	Cross-border services, dedicated contract carriage, freight brokerage, intermodal and drayage, transportation
U.S. XPRESS ENTER	RPRISES, INC.	www.usxpress.com						Customers include: NA	management, warehousing and distribution
33	40	BDP International Philadelphia	\$297 \$254°	16.9	\$1,900 \$1,900	0	NA NA	Chemicals, consumer packaged goods, health care, oil and gas, retail	Air and ocean freight forwarding, custom brokerage, order fulfillment, supply chain consulting, transportation management,
⊜ Bl	DΡ	Richard Bolte Jr., Chairman and CEO www.bdpinternational.com						Customers include: NA	warehousing and distribution
34 LANDST	36	Landstar System Jacksonville, Fla. (Nasdaq: LSTR) Jim Gattoni, CEO www.landstar.com	\$292° \$270°	8.1	\$1,760° \$1,624	8.4	1,223 NA	Aerospace and defense, automotive, building products, chemicals, consumer packaged goods, computers and electronics, durable goods, industrial and manufacturing, fashion and apparel, food and beverage, forest and paper products, government, health care, office equipment, retail, rubber and plastic products Customers include: NA	Air and ocean freight forwarding, custom brokerage, dedicated contract carriage, freight brokerage, intermodal and drayage, supply chain consulting, transportation management







Rank 2016	Rank 2015	Company	Net Revenue (in millions)	% Change	Gross Revenue (in millions)	% Change	Employees	Industry Expertise/Key Customers	Description of Services	
35 (a))) ECH	45))	Echo Global Logistics Chicago (Nasdaq: ECHO) Douglas Waggoner, Chairman and CEO www.echo.com	\$290 \$208	39.4	\$1,512 \$1,173	28.9	2,335 1,734	Aerospace and defense, automotive, building products, chemicals, consumer packaged goods, computers and electronics, durable goods, industrial and manufacturing, fashion and apparel, food and beverage, forest and paper products, health care, office equipment, oil and gas, publishing, retail, rubber and plastic products	Air and ocean freight forwarding, dedicated contract carriage, freight brokerage, intermodal and drayage, supply chain consulting, transportation management	
								Customers include: Daktronics, Samuel Strapping, Culligan, Guthy Renker, Greenheck		
36	35 [Toll Global Forwarding Carteret, N.J. (Japan Post Co., Tokyo) Myles O'Brien, CEO Americas	\$285 \$297°	-4	\$1,448 \$1,468°	-1.4	NA NA	Aerospace and defense, automotive, chemicals, computers and electronics, food and beverage, forest and paper products, government, health care, oil and gas, publishing	Air and ocean freight forwarding, custom brokerage, supply chain consulting, transportation management	
		www.tollgroup.com						Customers include: NA		
37	37	Performance Team El Segundo, Calif. Craig Kaplan, CEO	\$278 \$261	6.5	\$279 \$263	6.1	4,300 3,845	Automotive, computers and electronics, industrial and manufacturing, fashion and apparel, retail	Dedicated contract carriage, freight brokerage, intermodal and drayage, inventory management and packaging, order fulfillment, returned goods management, supply chain consulting, transportation management, warehousing and distribution	
2		www.ptgt.net						Customers include: Kohl's, Nike, Kenneth Cole, Li & Fung, Limited Stores		
38	38	Burris Logistics Milford, Del.	\$275 \$256	7.4	\$3,524 NA	NA	NA NA	Consumer packaged goods, food and beverage, retail	Dedicated contract carriage, freight brokerage, transportation management,	
BURR	NS/	Donnan Burris, CEO www.burrislogistics.com						Customers include: NA	warehousing and distribution	
39	42	Preferred Freezer Services Chatham, N.J. John Galiher, CEO	\$265° \$225°	17.8	\$324 \$275°	17.8	1,525 1,800	Consumer packaged goods, food and beverage Customers include: The Fishin' Co., Lamb	Dedicated contract carriage, freight brokerage, intermodal and drayage, inventory management and	
era somer ins	S. S.	www.preferredfreezer.com						Weston Logistics, Chicken of The Sea, Aqua Star, C.H. Robinson Worldwide	packaging, order fulfillment, returned goods management, transportation management, warehousing and distribution	
40		Apex Logistics International	\$255°	NA	\$613	NA	NA	NA	Air and ocean freight forwarding, cross-	
40		Compton, Calif.	NA		NA		NA	Customers include: NA	border services, custom brokerage, freight brokerage, supply chain	
Apexlogis	stics	Elsie Qian, CEO www.apexglobe.com							consulting, transportation management, warehousing and distribution	



Rank Rar 2016 201		Net Revenue (in millions)	% Change	Gross Revenue (in millions)	% Change	Employees	Industry Expertise/Key Customers	Description of Services
41 47 COWAN	Cowan Logistics Baltimore Joseph Cowan, CEO www.cowansystems.com	\$252 \$240	5	\$347 \$346	0.3	1,258 NA	Automotive, building products, chemicals, consumer packaged goods, computers and electronics, durable goods, industrial and manufacturing, fashion and apparel, food and beverage, forest and paper products, government, health care, office equipment, publishing, retail, rubber and plastic products, telecommunications Customers include: NA	Custom brokerage, dedicated contract carriage, freight brokerage, intermodal and drayage, inventory management and packaging, order fulfillment, supply chain consulting, transportation management, warehousing and distribution
42 2S	Wauconda, III. Josh Johnson, COO www.fidelitone.com	\$235 \$454	-48.2	\$245 \$463	-47.1	690 715	Building products, computers and electronics, industrial and manufacturing, office equipment, retail Customers include: Cincinnati Bell, Best Buy, Dot & Bo, Ethicon Endo-Surgery, Jerdon Style, Restoration Hardware, Sears, Home Depot, The Naked Bee, Wayfair, Williams-Sonoma	Air and ocean freight forwarding, dedicated contract carriage, freight brokerage, inventory management and packaging, order fulfillment, returned goods management, transportation management, warehousing and distribution
43 ESTENSON » LOGISTICS	Estenson Logistics Mesa, Ariz. Tim Estenson, CEO www.goelc.com	\$226 NA	NA	\$226 NA	NA	NA NA	Building products, consumer packaged goods, industrial and manufacturing, food and beverage, office equipment Customers include: NA	Dedicated contract carriage, freight brokerage, supply chain consulting, transportation management
44 47 O CRANI	Houston	\$217 \$183°	18.6	\$654 \$689°	-5.1	NA NA	Aerospace and defense, automotive, industrial and manufacturing, health care, retail, telecommunications Customers include: NA	Air and ocean freight forwarding, custom brokerage, intermodal and drayage, supply chain consulting
45 AVERIT	Averitt Express Cookeville, Tenn. Gary Sasser, Chairman and CEO	\$204 \$210°	-2.9	\$396 \$365	8.5	NA NA	Automotive, computers and electronics, durable goods, industrial and manufacturing, fashion and apparel, food and beverage, office equipment, retail, rubber and plastic products, telecommunications Customers include: Mercedes-Benz, Dollar General, Trane/Ingersoll Rand, Nissan, General Electric	Air and ocean freight forwarding, custom brokerage, dedicated contract carriage, freight brokerage, intermodal and drayage, inventory management and packaging, order fulfillment, returned goods management, supply chain consulting, transportation management, warehousing and distribution
46 Worldwide	Worldwide Express Dallas David Kiger, Chairman wwex.com	\$200° NA	NA	\$750 NA	NA	NA NA	NA Customers include: NA	Freight brokerage





Rank 2016	Rank 2015	Company	Net Revenue (in millions)	% Change	Gross Revenue (in millions)	% Change	Employees	Industry Expertise/Key Customers	Description of Services
4 7	t istics up	Port Logistics Group City of Industry, Calif. Bob Stull, CEO www.portlogisticsgroup.com	\$190 NA	NA	\$200 NA	NA	2,500 NA	Automotive, consumer packaged goods, computers and electronics, fashion and apparel, retail Customers include: Macy's, Bed Bath & Beyond, H&M, Jones N.Y., American Essentials/McGregor, SodaStream, Starbucks	Dedicated contract carriage, freight brokerage, intermodal and drayage, inventory management and packaging, order fulfillment, returned goods management, transportation management, warehousing and distribution
48 RADIAN	IT	Radiant Logistics Bellevue, Wash. (NYSE: RLGT) Bohn Crain, Chairman and CEO radiantdelivers.com	\$189 \$185	2.2%	\$872 \$830	5.1%	NA NA	Automotive, consumer packaged goods, computers and electronics, industrial and manufacturing, government, health care, oil and gas, retail Customers include: NA	Air and ocean freight forwarding, cross-border services, custom brokerage, dedicated contract carriage, supply chain consulting, transportation management, warehousing and distribution
49 SC	43 GISTICS	SCI Group Toronto (Canada Post Group) John Ferguson, CEO www.scilogistics.com	\$187 \$212°	-11.8	\$189 \$213°	-11.3	NA 1,800	Computers and electronics, health care, retail, telecommunications Customers include: Bell Canada, Canada Post, Dollar Tree, Rogers Communications, Sears Canada, Toys R Us, Wal-Mart Stores	Dedicated contract carriage, order fulfillment, returned goods management, transportation management, warehousing and distribution
50 Odys	48 sey	Odyssey Logistics & Technology Danbury, Conn. Bob Shellman, CEO www.odysseylogistics.com	\$180° \$180°	0	\$590° \$590°	0	NA NA	Chemicals, consumer packaged goods, industrial and manufacturing, food and beverage, health care, retail Customers include: NA	Air and ocean freight forwarding, freight brokerage, order fulfillment, supply chain consulting, transportation management, warehousing and distribution
50 Agility	50	Agility Logistics Irvine, Calif. (Agility Global Integrated Logistics Barr, Switzerland) Francesc Casamitjana, CEO, Americas www.agility.com	\$180° \$175°	2.9	\$77 4 ° \$795°	-2.6	NA NA	Automotive, chemicals, consumer packaged goods, computers and electronics, industrial and manufacturing, government, health care, oil and gas, retail Customers include: NA	Air and ocean freight forwarding, supply chain consulting, warehousing and distribution



Top Freight Brokerage Firms

Companies listed are ranked based on net revenue and include a description of the types of freight handled and, if available, the number of loads or shipments, shown in parenthesis, for the latest 12-month period.

1 C.H. Robinson Worldwide

Net Revenue: Gross Revenue: \$1.7 billion \$12.0 billion air/expedited, rail intermodal, LTL, dry van TL, refrigerated, flatbed/ heavy haul, bulk/tank

2 Total Quality Logistics

Net Revenue: Gross Revenue: \$445.6 million \$2.2 billion rail intermodal, LTL, dry van TL, refrigerated. flatbed/heavy haul

3 XPO Logistics Inc.

Net Revenue: Gross Revenue: \$342 million \$1.8 billion air/expedited, rail intermodal, LTL, dry van TL, refrigerated, flatbed/ heavy haul

4 Echo Global Logistics

Net Revenue: Gross Revenue: \$290.3 million \$1.5 billion air/expedited, rail intermodal, LTL, dry van TL, refrigerated, flatbed/heavy haul, bulk/tank

5 Coyote Logistics

Net Revenue: Gross Revenue: \$280 million \$2.3 billion rail intermodal, LTL, dry van TL, refrigerated, flatbed/heavy haul

6 Landstar System

Net Revenue: Gross Revenue: \$272 million \$1.6 billion air/expedited, rail intermodal, LTL, dry van TL, refrigerated, flatbed/ heavy haul

7 Worldwide Express

Net Revenue: Gross Revenue: \$200 million \$750 million air/expedited, rail intermodal, LTL, dry van TL, parcel, refrigerated, flatbed/heavy haul

8 Mode Transportation

Net Revenue: Gross Revenue: \$118.6 million \$928.7 million rail intermodal, LTL, dry van TL, refrigerated, flatbed/heavy haul

9 J.B. Hunt Integrated Capacity Solutions

Net Revenue: \$112 million \$699.5 million air expedited, rail intermodal, LTL, dry van TL, refrigerated, flatbed/heavy haul, bulk/tank

10 Yusen Logistics (Americas) Inc.

Net Revenue: Gross Revenue: \$99 million \$767 million air/expedited, rail intermodal, LTL, dry van TL, refrigerated, parcel

11 Unishippers Global Logistics

Net Revenue: \$95.5 million \$451 million air/expedited, rail intermodal, LTL, dry van TL, refrigerated, flatbed/heavy haul

12 GlobalTranz Enterprises

Net Revenue: \$6 ross Revenue: \$89 million \$484 million air/expedited, rail intermodal, LTL, dry van TL, refrigerated, flatbed/heavy haul

13 Roadrunner Transportation Systems

Net Revenue: \$34.7 million sail intermodal, LTL, dry van TL, refrigerated, flatbed/heavy haul, bulk/tank. parcel

14 BNSF Logistics

Net Revenue: Gross Revenue: \$83 million \$610 million air/expedited, rail intermodal (13,750), LTL (33,000), dry van TL (350,000), refrigerated (28,000), flatbed/heavy haul (77,000)

15 Transplace

Net Revenue: Gross Revenue: \$81 million \$670 million air/expedited, rail intermodal, LTL, dry van TL, refrigerated, flatbed/ heavy haul, bulk/tank

16 England Logistics

Net Revenue: Gross Revenue: \$77.9 million \$427.6 million rail intermodal (1,800), LTL (68,000), dry van TL (66,000), refrigerated (32,000), flatbed/heavy haul (7,300)

17 Allen Lund Co.

Net Revenue: Gross Revenue: \$69.9 million \$451.2 million rail intermodal (419), LTL (73,512), bulk/tank (8)

18 ReTrans Inc.

Net Revenue: \$68 million \$454 million air/expedited, rail intermodal, LTL, dry van TL, refrigerated, flatbed/heavy haul

19 Werner Global Logistics

Net Revenue: \$61 million \$393.2 million air/expedited, rail intermodal, LTL, dry van TL, refrigerated, flatbed/ heavy haul, bulk/tank

20 Trinity Logistics

Net Revenue: Gross Revenue: \$56 million \$358 million air/expedited, rail intermodal, LTL, dry van TL, refrigerated, flatbed/ heavy haul, bulk/tank

21 ABF Logistics

Net Revenue: Gross Revenue: \$55 million \$308 million rail intermodal, LTL, dry van TL, refrigerated

22 TTS

Net Revenue: Gross Revenue: \$53.2 million \$456.5 million air/expedited (5,453), rail intermodal (59,270), LTL (46,617), dry van TL (137,062), parcel (1,666)

23 PLS Logistics

Net Revenue: Gross Revenue: \$53 million \$527 million air/expedited, rail intermodal, LTL, dry van TL, refrigerated, flatbed/ heavy haul, bulk/tank

24 Sunteck Transport Group

Net Revenue: \$52 million \$269 million air/expedited, rail intermodal, LTL, dry van TL, refrigerated, flatbed/heavy haul

25 FLS Transportation Services

Net Revenue: Gross Revenue: \$50 million \$322 million dry van TL, flatbed/heavy haul, LTL, refrigerated

26 Market Transport Services

Net Revenue: \$42 million \$310 million rail intermodal, LTL, dry van TL, refrigerated

27 Matson Logistics Services

Net Revenue: \$38 million \$387 million air/expedited, rail intermodal, LTL, dry van TL, refrigerated, flatbed/ heavy haul

28 Knight Transportation

Net Revenue: \$37.9 million \$231 million rail intermodal, LTL, dry van TL, refrigerated, flatbed/heavy haul

29 Redwood Logistics

Net Revenue: Gross Revenue: \$37.5 million \$250 million air/expedited, rail intermodal, LTL, dry van TL, refrigerated, flatbed/heavy haul, bulk/tank

30 ATS Logistics Services

Net Revenue: Gross Revenue: \$37.1 million \$244 million air/expedited, LTL, dry van TL, refrigerated, flatbed/heavy haul

31 John J. Jerue Truck Broker

Net Revenue: Gross Revenue: \$35 million \$250 million

32 Choptank Transport

Net Revenue: Gross Revenue: \$34 million \$225 million rail intermodal, LTL, dry van TL, refrigerated

33 Patterson Cos.

Net Revenue: Gross Revenue: \$33 million \$195 million air/expedited, LTL, dry van TL, refrigerated, flatbed/heavy haul

34 AFN

Net Revenue: Gross Revenue: \$31 million \$196 million NA

35 Nolan Transportation Group

Net Revenue: \$196.5 million air/expedited (5,136), rail intermodal (12,720), LTL (13,496), dry van TL (77,180), refrigerated (7,166), flatbed/heavy haul (21,404)

36 Cornerstone Systems

Net Revenue: Gross Revenue: \$29 million \$254 million rail intermodal, LTL, dry van TL, refrigerated, flatbed/heavy haul

37 USAT Logistics

Net Revenue: \$28.5 million \$153.5 million dry van TL, refrigerated, LTL, air/expedited, rail intermodal, flatbed/heavy haul

38 Champion Logistics Group

Net Revenue: Gross Revenue: \$27 million \$71 million air/expedited, LTL, dry van TL, refrigerated, flatbed/heavy haul, bulk/tank (900), parcel

39 Strive Logistics

Net Revenue: Gross Revenue: \$26 million \$176.2 million LTL, dry van TL, refrigerated, flatbed/heavy haul

40 Integrity Express Logistics

Net Revenue: Gross Revenue: \$25 million \$125 million dry van TL, refrigerated, LTL, flatbed/heavy haul

ARMSTRONG &

ASSOCIATES, INC.



Top Freight Brokerage Firms

41 Diversified Transportation Services

Net Revenue: Gross Revenue: \$20 million \$130 million air/expedited, rail intermodal, LTL, dry van TL, refrigerated, flatbed/ heavy haul, bulk/tank

41 NFI

Net Revenue: Gross Revenue: \$20 million \$219 million rail intermodal, LTL, dry van TL, refrigerated

43 Network FOB

Net Revenue: Gross Revenue: \$18.8 million \$101.1 million dry van TL (20,000), refrigerated (4,100), LTL (6,000), flatbed/heavy haul (25,000)

44 MegaCorp Logistics

Net Revenue: \$18.7 million \$112.6 million air/expedited (2,489), raii intermodal (1,493), LTL (2,987), dry van TL (17,924), refrigerated (20,912), flatbed/heavy haul (4,481)

45 Scott Logistics Corp.

Net Revenue: Gross Revenue: \$18 million \$113 million rail intermodal, LTL, dry van TL, refrigerated, flatbed/heavy haul

45 Celadon Group

Net Revenue: Gross Revenue: \$18 million \$123 million rail intermodal, LTL, dry van TL, refrigerated, flatbed/heavy haul

47 Global Transport Logistics

Net Revenue: Gross Revenue: \$15 million \$30 million air/expedited, rail intermodal, LTL, dry van TL, refrigerated

47 Triple T Transport

Net Revenue: Gross Revenue: \$15 million \$100 million dry van TL, refrigerated, LTL

47 Swift Logistics

Net Revenue: Gross Revenue: \$15 million \$100 million dry van TL (40,000), refrigerated (10,000), flatbed/heavy haul (10,000)

50 MIQ Logistics

Net Revenue: Gross Revenue: \$14 million \$214 million air/expedited (2,560), rail intermodal (2,895), LTL (381,041), dry van TL (209,395), parcel (13,397)

50 Genpro Inc.

Net Revenue: Gross Revenue: \$14 million \$130 million dry van TL, flatbed/heavy haul, LTL, rail intermodal, refrigerated

52 Syfan Logistics

Net Revenue: Gross Revenue: \$13.4 million \$78.7 million air/expedited, rail intermodal, dry van TL, refrigerated, flatbed/heavy haul, parcel

53 R2 Logistics

Net Revenue: Gross Revenue: \$13 million \$90.5 million NA

54 Koch Logistics

Net Revenue: \$12.5 million \$85 million NA

55 Bay and Bay Transportation

Net Revenue: Gross Revenue: \$12 million \$71 million rail intermodal (4,600), LTL (4,800), dry van TL (26,000), refrigerated (4,100), flatbed/heavy haul (3,500)

56 TransCorr National Logistics

Net Revenue: Gross Revenue: \$11.7 million \$73.9 million

rail intermodal (250), LTL (7,350), dry van TL (74,900), refrigerated (125), flatbed/heavy haul (3,300)

57 Ruan

Net Revenue: Gross Revenue: \$11 million \$75 million rail intermodal (40,782), LTL (45,477), dry van TL (295,803), refrigerated (258,638), flatbed/heavy haul (183,191), bulk/tank (561,792)

58 Leonard's Express

Net Revenue: Gross Revenue: \$10.7 million \$97.4 million rail intermodal (920), LTL (15,102), dry van TL (23,047), refrigerated (34,572)

59 J.H. Rose Logistics

Net Revenue: Gross Revenue: \$10.5 million \$70 million rail intermodal, LTL, dry van TL, refrigerated

60 Johanson Transportation Service

Net Revenue: Gross Revenue: \$10 million \$69 million air/expedited (11), rail intermodal (1,000), LTL (44,120), dry van TL (7,884), refrigerated (20,083)

60 RMX Global Logistics

Net Revenue: \$10 million \$65.1 million air/expedited, rail intermodal, LTL, dry van TL, refrigerated, flatbed/heavy haul

60 Covenant Transport Solutions

Net Revenue: Gross Revenue: \$10 million \$68 million

60 Cowan Logistics

Net Revenue: Gross Revenue: \$10 million \$65 million dry van TL (45,400)

64 M2 Logistics

Net Revenue: Gross Revenue: \$9.2 million \$66.5 million air/expedited, rail intermodal, LTL, dry van TL, refrigerated, flatbed/ heavy haul

65 Marten Transport Ltd.

Net Revenue: Gross Revenue: \$9 million \$63.9 million dry van TL, refrigerated (40,948), rail intermodal

66 Logistics Plus

Net Revenue: \$40 million air/expedited (1,200), rail intermodal (1,000), LTL (46,000), dry van TL (40,100), refrigerated (5,000), flatbed/heavy haul (28,000), bulk/ tank (900), parcel (10,000)

67 Kingsgate Transportation Services

Net Revenue: Gross Revenue: \$7.5 million \$50 million air/expedited, rail intermodal, LTL, dry van TL, refrigerated, flatbed/heavy haul, bulk/tank

68 Eagle Transportation

Net Revenue: Gross Revenue: \$7.4 million \$49.7 million dry van TL (1,190), refrigerated (25,304), flatbed/heavy haul (4,872)

69 Bolt Express

Net Revenue: Gross Revenue: \$7 million \$50 million dry van TL

69 Kenco Group Net Revenue:

\$7 million \$47 million air/expedited (6,480), rail intermodal (27), LTL (98,817), dry van TL (38,801), refrigerated (284), flatbed/

Gross Revenue:

heavy haul (190), bulk/tank (50), parcel (375,958)

69 Fetch Logistics

Net Revenue: Gross Revenue: \$7 million \$36 million rail intermodal, LTL, dry van TL

72 Saddle Creek Logistics Services

Net Revenue: Gross Revenue: \$5.5 million \$38 million

air/expedited (167), rail intermodal (302), LTL (40,641), dry van TL (253,749), parcel (18,304,431)

73 Dupre' Logistics

Net Revenue: Gross Revenue: \$5.3 million sail intermodal (541), LTL (89), dry van TL (10,398), refrigerated (1,543), flatbed/heavy haul (1,414), bulk/tank (7.579)

74 Freight Management

Net Revenue: Gross Revenue: \$4.5 million \$72 million NA

75 Legion Logistics

Net Revenue: Gross Revenue: \$4.2 million \$26.4 million NA

76 Atlas Logistics

Net Revenue: Gross Revenue: \$4 million \$25.5 million air/expedited (20), rail intermodal (15), LTL (9,318), dry van TL (3,354), refrigerated (20), flatbed/heavy haul (75)

77 Knichel Logistics

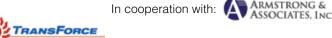
Net Revenue: Gross Revenue: \$3.9 million \$47.1 million rail intermodal, LTL, dry van TL, refrigerated

78 Rockfarm Logistics

Net Revenue: Gross Revenue: \$3.5 million \$25 million air/expedited, rail intermodal, LTL, dry van TL, refrigerated, parcel

78 ProTrans

Net Revenue: Gross Revenue: \$3.5 million \$18 million



Top Freight Brokerage Firms

80 Roehl Logistics

Net Revenue: Gross Revenue: \$3 million \$23 million rail intermodal, LTL, dry van TL, refrigerated, flatbed/heavy haul

80 GHC Services

Net Revenue: Gross Revenue: \$3 million \$19.9 million NA

82 Glen Rose Transportation

Net Revenue: Gross Revenue: \$2.6 million \$15.5 million NA

82 Barton Logistics

Net Revenue: Gross Revenue: \$2.6 million \$19.8 million dry van TL, LTL, refrigerated, flatbed/heavy haul

84 Addison Transportation

Net Revenue: Gross Revenue: \$2.4 million \$17 million rail intermodal, LTL, dry van TL, refrigerated, flatbed/heavy haul

85 Bridge Logistics

Net Revenue: Gross Revenue: \$2 million \$16 million
NA

86 Snowland Freight Services

Net Revenue: Gross Revenue: \$1.9 million \$9 million LTL, dry van TL, refrigerated

87 Verst Group Logistics

Net Revenue: \$1.6 million \$11.6 million air/expedited (1,000), LTL (1,000), dry van TL (36,000), refrigerated (3,000)

88 Port Logistics Group

Net Revenue: Gross Revenue: \$1.5 million \$10 million air/expedited, rail intermodal, LTL, dry van TL, refrigerated, flatbed/ heavy haul 88 Ease Logistics

Net Revenue: Gross Revenue: \$1.5 million \$10.3 million air/expedited, rail intermodal, LTL, dry van TL, refrigerated

88 Fidelitone

Net Revenue: Gross Revenue: \$1.5 million \$10 million air/expedited (70), LTL (28,000), dry van TL (1,200), parcel (500,000) 91 Performance Team

Net Revenue: Gross Revenue: \$0.7 million \$1 million air/expedited (8,080), rail intermodal (47,735), LTL (220,000), dry van TL (10,000), parcel (7,800,000)

91 U.S. Freight

Net Revenue: Gross Revenue: \$0.7 million \$17 million refrigerated (3,500), flatbed/heavy haul (500)

Sources: Armstrong & Associates Inc. and company reports.

Editor's Note: List was updated April 20, 2016, to include USAT Logistics, the new name for USA Truck Strategic Capacity Solutions, at No. 37. The company was inadvertently left off the list published in the April 4 edition of Transport Topics.

Top Dedicated Contract Carriers

1 J.B. Hunt Transport Services
Total Power Units: 7,208

2 Swift Transportation Total Power Units: 4,890

3 Ryder Supply Chain Solutions Total Power Units: 4,540

4 XPO Logistics Inc. Total Power Units: 4,210

5 Werner Global Logistics Total Power Units: 3,580

6 Ruan

Total Power Units: 3,501

7 Penske Logistics Total Power Units: 2,782

8 NFI

Total Power Units: 2,305

9 U.S. Xpress Enterprises
Total Power Units: 1,800

10 UPS Supply Chain Solutions
Total Power Units: 1,382

11 Averitt Express Inc.
Total Power Units: 1,198

12 Estenson Logistics

Total Power Units: 1,140

13 Universal Truckload Services Inc.

Total Power Units: 965

14 Performance TeamTotal Power Units: 910

15 DHL Supply Chain
Total Power Units: 865

16 Marten Transport Ltd.Total Power Units: 820

17 Cowan Logistics
Total Power Units: 766

18 Celadon Group
Total Power Units: 700

19 TTS

Total Power Units: 605

20 Ceva Logistics
Total Power Units: 604

21 Dupre' Logistics

Total Power Units: 600

22 AIM Integrated Logistics
Total Power Units: 515

23 CRST Dedicated
Total Power Units: 500

23 Bay and Bay Transportation Total Power Units: 500

25 Lily Dedicated Logistics Systems

Total Power Units: 415

26 Crane Worldwide Logistics
Total Power Units: 371

27 Interstate Distributor Co. Total Power Units: 365

28 Warehouse Services Inc.
Total Power Units: 314

29 Landair Dedicated

Total Power Units: 280
30 Fidelitone

Total Power Units: 191

31 Saddle Creek Logistics Services

Total Power Units: 178

32 Kenco Group

Total Power Units: 167

33 East Coast Warehouse & Distribution

Total Power Units: 140

34 Keller Logistics Group
Total Power Units: 115

35 Allen Lund Co.
Total Power Units: 110

36 Leonard's Express
Total Power Units: 100

37 Verst Group Logistics Total Power Units: 85

38 Port Logistics Group
Total Power Units: 75

39 Bolt Express
Total Power Units: 60

40 D+S Distribution
Total Power Units: 36

41 Kane Is Able Inc.
Total Power Units: 35

42 Weber Logistics
Total Power Units: 34

43 Barton Logistics
Total Power Units: 30

44 Integrity Express Logistics
Total Power Units: 12

45 Preferred Freezer Services
Total Power Units: 6

Sources: Armstrong & Associates Inc. and company reports.

ARMSTRONG &





Top Warehousing Firms

1 DHL Supply Chain

Total Space: 115 million square feet Number of warehouses: 417

2 XPO Logistics Inc.

Total Space: 65 million square feet Number of warehouses: 298

3 FedEx Corp.

Total Space: 43 million square feet Number of warehouses: 180

4 Americold Logistics

Total Space: 40 million square feet Number of warehouses: 180

4 Ryder Supply Chain Solutions

Total Space: 40 million square feet Number of warehouses: 279

6 OHL

Total Space: 36 million square feet Number of warehouses: 130

7 Ceva Logistics

Total Space: 33 million square feet Number of warehouses: 164

8 UPS Supply Chain Solutions

Total Space: 32.2 million square feet Number of warehouses: 535

9 Kenco Group

Total Space: 31 million square feet Number of warehouses: 90

10 NFI

Total Space: 27.5 million square feet Number of warehouses: 90

11 DB Schenker USA

Total Space: 27 million square feet Number of warehouses: 82

12 UTi Worldwide

Total Space: 26 million square feet Number of warehouses: 230

12 Lineage Logistics

Total Space: 26 million square feet Number of warehouses: 113

14 Neovia Logistics

Total Space: 24 million square feet Number of warehouses: 112

15 DSC Logistics

Total Space: 23 million square feet Number of warehouses: 63

16 Penske Logistics

Total Space: 21 million square feet Number of warehouses: 81

17 Saddle Creek Logistics **Services**

> Total Space: 17.1 million square feet Number of warehouses: 41

18 Kuehne + Nagel Inc.

Total Space: 15.1 million square feet Number of warehouses: 75

19 Warehouse Services Inc.

Total Space: 14 million square feet Number of warehouses: 30

19 WSI Inc.

Total Space: 14 million square feet Number of warehouses: 52

21 Ingram Micro Logistics

Total Space: 12.4 million square feet Number of warehouses: 132

22 APL Logistics

Total Space: 10.7 million square feet Number of warehouses: 35

23 United States Cold Storage

Total Space: 8.9 million square feet Number of warehouses: 35

24 Technicolor Global Logistics

Total Space: 8 million square feet Number of warehouses: 21

24 Kane Is Able Inc.

Total Space: 8 million square feet Number of warehouses: 25

26 Preferred Freezer Services

Total Space: 7.4 million square feet Number of warehouses: 35

27 Performance Team

Total Space: 7 million square feet Number of warehouses: 25

28 Legacy Supply Chain Services

Total Space: 6.5 million square feet Number of warehouses: 42

29 Schneider

Total Space: 6 million square feet Number of warehouses: 12

29 Port Logistics Group

Total Space: 6 million square feet Number of warehouses: 15

29 WOW Logistics

Total Space: 6 million square feet Number of warehouses: 20

32 Syncreon Holdings

Total Space: 5.5 million square feet Number of warehouses: 47

33 Universal Truckload Services

Total Space: 5.1 million square feet Number of warehouses: 48

34 Landair Dedicated

Total Space: 5 million square feet Number of warehouses: 12

34 Verst Group Logistics

Total Space: 5 million square feet Number of warehouses: 19

34 United Facilities

Total Space: 5 million square feet Number of warehouses: 9

37 Comprehensive Logistics

Total Space: 4.7 million square feet Number of warehouses: 14

38 VersaCold Logistics Services

Total Space: 4.4 million square feet Number of warehouses: 33

39 D+S Distribution

Total Space: 4 million square feet Number of warehouses: 21

39 Averitt Express Inc.

Total Space: 4 million square feet Number of warehouses: 107

41 RGL Logistics

Total Space: 3.5 million square feet Number of warehouses: 15

42 SCI Group

Total Space: 3.2 million square feet Number of warehouses: 30

43 Keller Logistics Group

Total Space: 3 million square feet Number of warehouses: 8

43 Barrett Distribution

Total Space: 3 million square feet Number of warehouses: 14

43 Wagner Logistics

Total Space: 3 million square feet Number of warehouses: 13

43 Yusen Logistics (Americas) Inc.

Total Space: 3 million square feet Number of warehouses: 64

43 Celadon Group

Total Space: 3 million square feet Number of warehouses: 13

48 Pilot Freight Services

Total Space: 2.8 million square feet Number of warehouses: 70

49 Burris Logistics

Total Space: 2.6 million square feet Number of warehouses: 17

50 Weber Logistics

Total Space: 2.5 million square feet Number of warehouses: 10

51 A & R Logistics

Total Space: 2.2 million square feet Number of warehouses: 10

52 Matson Logistics Services

Total Space: 2.1 million square feet Number of warehouses: 6

53 Evans Distribution Systems

Total Space: 2 million square feet Number of warehouses: 11

54 Fidelitone

Total Space: 1.6 million square feet Number of warehouses: 35

55 Hellmann Worldwide Logistics

Total Space: 1.5 million square feet Number of warehouses: 20

56 East Coast Warehouse & Distribution

> Total Space: 1.4 million square feet Number of warehouses: 2

57 Bender Group

Total Space: 1.2 million square feet Number of warehouses: 6

58 IEDS Logistics

Total Space: 1 million square feet Number of warehouses: 11

59 Ruan

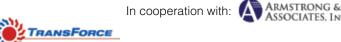
Total Space: 0.5 million square feet Number of warehouses: 3

60 MIQ Logistics

Total Space: 0.4 million square feet Number of warehouses: 11

Sources: Armstrong & Associates Inc. and company reports.

Editor's note: List was updated April 29 to include East Coast Warehouse & Distribution at No. 56.





Top Ocean Freight Forwarders (20-foot equivalent units)

1 Kuehne + Nagel Inc.

Ocean Containers: 3,820,000 Headquarters: Switzerland

2 DHL Supply Chain

Ocean Containers: 2,945,000 Headquarters: Germany

3 Sinotrans Ltd.

Ocean Containers: 2,790,400 Headquarters: China

4 DB Schenker USA

Ocean Containers: 1,891,000 Headquarters: Germany

5 Panalpina Inc.

Ocean Containers: 1,593,900 Headquarters: Switzerland

6 Expeditors International of Washington

Ocean Containers: 1,043,880 Headquarters: United States

7 Hellmann

Worldwide Logistics

Ocean Containers: 888,284 Headquarters: Germany

8 DSV Air & Sea Ltd.

Ocean Containers: 855,319 Headquarters: Denmark

9 Nippon Express Co.

Ocean Containers: 855,002 Headquarters: Japan

10 Bollore Logistics

Ocean Containers: 835,000 Headquarters: France 11 Kerry Logistics Network

Ocean Containers: 785,600 Headquarters: Hong Kong

12 Damco International

Ocean Containers: 744,000

Headquarters: The Netherlands

13 Geodis

Ocean Containers: 677,465 Headquarters: France

14 Ceva Logistics

Ocean Containers: 642,370 Headquarters: The Netherlands

15 UPS Supply Chain Solutions

Ocean Containers: 615,000 Headquarters: United States

16 Logwin Logistics

Ocean Containers: 590,000 Headquarters: Germany

17 Orient Overseas
Container Line Ltd.

Ocean Containers: 580,000 Headquarters: Hong Kong

18 Dachser SE

Ocean Containers: 568,500 Headquarters: Germany

19 Yusen Logistics

Ocean Containers: 547,000 Headquarters: Japan

20 Toll Global Forwarding

Ocean Containers: 542,000 Headquarters: Australia 21 LF Logistics

Ocean Containers: 540,000 Headquarters: Hong Kong

22 Agility Logistics

Ocean Containers: 513,500 Headquarters: Switzerland

23 UTi Worldwide

Ocean Containers: 512,550

Headquarters: British Virgin Islands

24 China Resources Logistics (Group) Ltd.

Ocean Containers: 500,000 Headquarters: Hong Kong

24 Mallory Alexander International Logistics

Ocean Containers: 500,000

Headquarters: United States

26 C.H. Robinson Worldwide

Ocean Containers: 485,000
Headquarters: United States

27 Kintetsu World Express

Ocean Containers: 396,000 Headquarters: Japan

28 Hitachi Transport System

Ocean Containers: 330,000 Headquarters: Japan

29 CJ Korea Express Corp.

Ocean Containers: 312,000 Headquarters: South Korea

30 Chinatrans International Logistics

> Ocean Containers: 300,000 Headquarters: China

30 Worldwide Logistics Group

Ocean Containers: 300,000 Headquarters: China

32 Mainfreight Ltd.

Ocean Containers: 251,685
Headquarters: New Zealand

33 Zhejiang Jiulong International Logistics Co.

Ocean Containers: 250,000 Headquarters: China

34 Sankyu Inc.

Ocean Containers: 247,117 Headquarters: Japan

35 BDP International

Ocean Containers: 212,000
Headquarters: United States

36 Hercules Logistics Pvt. Ltd. Ocean Containers: 210,000

Dean Containers: 210,000 Headquarters: India

37 Cargo Services Far East Ltd.

Ocean Containers: 200,000 Headquarters: Hong Kong

38 Dimerco Express Group

Ocean Containers: 175,000 Headquarters: Taiwan

39 CWT Ltd.

Ocean Containers: 170,000 Headquarters: Singapore

40 Topocean Group Inc.

Ocean Containers: 156,000 Headquarters: United States 41 De Well Group

Ocean Containers: 150,000 Headquarters: United States

41 Long Sail International Logistics Co.

Ocean Containers: 150,000 Headquarters: China

41 MIQ Logistics

Ocean Containers: 150,000 Headquarters: United States

44 NNR Global Logistics

Ocean Containers: 140,150 Headquarters: Japan

45 Integrated Logistics Berhad

Ocean Containers: 140,000 Headquarters: Malaysia

46 Asia Shipping Transportes Internacionalis

> Ocean Containers: 138,800 Headquarters: Brazil

47 XPO Logistics Inc.

Ocean Containers: 132,000 Headquarters: United States

48 APL Logistics

Ocean Containers: 130,000 Headquarters: Singapore

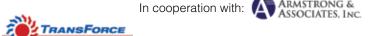
48 Honour Lane Shipping

Ocean Containers: 130,000 Headquarters: Hong Kong

50 Jiangsu Uniwill Logistics Co.

Ocean Containers: 120,000 Headquarters: China

Sources: Armstrong & Associates Inc. and company reports.



Top Airfreight Forwarders (metric tons)

1 DHL Supply Chain Airfreight: 2.085.000

Headquarters: Germany

2 Kuehne + Nagel Inc.

Airfreight: 1.250.000 Headquarters: Switzerland

3 DB Schenker USA

Airfreight: 1,092,000 Headquarters: Germany

4 UPS Supply Chain Solutions

Airfreight: 935,300 Headquarters: United States

5 Expeditors International of Washington

Airfreight: 872,480 Headquarters: United States

6 Panalpina Inc.

Airfreight: 836,200 Headquarters: Switzerland

7 Nippon Express Co.

Airfreight: 711,354 Headquarters: Japan

8 Hellmann Worldwide Logistics

Airfreight: 561,240 Headquarters: Germany

9 Bollore Logistics

Airfreight: 555,000 Headquarters: France

10 Sinotrans Ltd.

Airfreight: 536,200 Headquarters: Hong Kong

11 Kintetsu World Express

Airfreight: 478,000 Headquarters: Japan

12 Ceva Logistics

Airfreight: 451,000 Headquarters: The Netherlands

13 Agility Logistics

Airfreight: 372,700 Headquarters: Switzerland

14 UTi Worldwide

Airfreight: 353,300

Headquarters: British Virgin Islands

15 Yusen Logistics (Americas) Inc.

Airfreight: 344,000 Headquarters: Japan

16 DSV Air & Sea Ltd.

Airfreight: 311,193 Headquarters: Denmark

17 Geodis

Airfreight: 299,032 Headquarters: France

18 Kerry Logistics Network

Airfreight: 282,200 Headquarters: Hong Kong

19 Dachser SE

Airfreight: 275,300 Headquarters: Germany

20 NNR Global Logistics

Airfreight: 264,068 Headquarters: Japan

21 Pilot Freight Services

Airfreight: 220,000 Headquarters: United States

22 Crane Worldwide Logistics

Airfreight: 213,000 Headquarters: United States 23 Dimerco Express Group

Airfreight: 202,000 Headquarters: Taiwan

24 Hitachi Transport System

Airfreight: 190,000 Headquarters: Japan

25 Apex Logistics International

Airfreight: 187,000 Headquarters: United States

26 Damco International

Airfreight: 180,000

Headquarters: The Netherlands

27 Logwin Logistics

Airfreight: 152,000 Headquarters: Germany

28 C.H. Robinson Worldwide

Airfreight: 115,000 Headquarters: United States

29 Toll Global Forwarding

Airfreight: 114,000 Headquarters: Australia

30 Beijing Harmony Shipping & Fowarding Agent Co.

> Airfreight: 100,000 Headquarters: China

31 BDP International

Airfreight: 87,000 Headquarters: United States

32 Mainfreight Ltd.

Airfreight: 86,547 Headquarters: New Zealand 33 XPO Logistics Inc.

Airfreight: 72,612 Headquarters: United States

34 Girag Air Cargo

Airfreight: 70,200 Headquarters: Colombia

35 American Global Logistics

Airfreight: 50,000 Headquarters: United States

35 BEL International Logistics Ltd.

Airfreight: 50,000 Headquarters: China

37 OIA Global

Airfreight: 43.668 Headquarters: United States

38 Scanwell Logistics

Airfreight: 40,000 Headquarters: United States

38 Shanghai Hengrong International Transportation

> Airfreight: 40,000 Headquarters: China

40 CJ Korea Express Corp.

Airfreight: 39,100 Headquarters: South Korea

41 Cargo Services Far East Ltd.

Airfreight: 31.000 Headquarters: Hong Kong

42 Mallory Alexander International Logistics

> Airfreight: 30,000 Headquarters: United States

42 MIQ Logistics

Airfreight: 30,000 Headquarters: United States

42 Air-City Co.

Airfreight: 30,000 Headquarters: Hong Kong

45 TransGroup Worldwide Logistics

Airfreight: 22,140

Headquarters: United States

46 Zephyr Logistics

Airfreight: 20,000 Headquarters: China

46 Worldwide Logistics Group

Airfreight: 20,000 Headquarters: China

48 Sankyu Inc.

Airfreight: 19,781 Headquarters: Japan

49 AIT Worldwide Logistics

Airfreight: 18,779 Headquarters: United States

50 ITG GmbH Internationale Spedition + Logistik

> Airfreight: 18,100 Headquarters: Germany

51 BSSY Logistics

Airfreight: 15,000 Headquarters: China

52 Roadrunner Transportation **Systems**

> Airfreight: 9,667 Headquarters: United States

Sources: Armstrong & Associates Inc. and company reports.

Editor's note: List was updated April 21, 2016, to include Ceva Logistics at No. 12. Data originally published in the April 4 edition of Transport Topics was incorrect.

